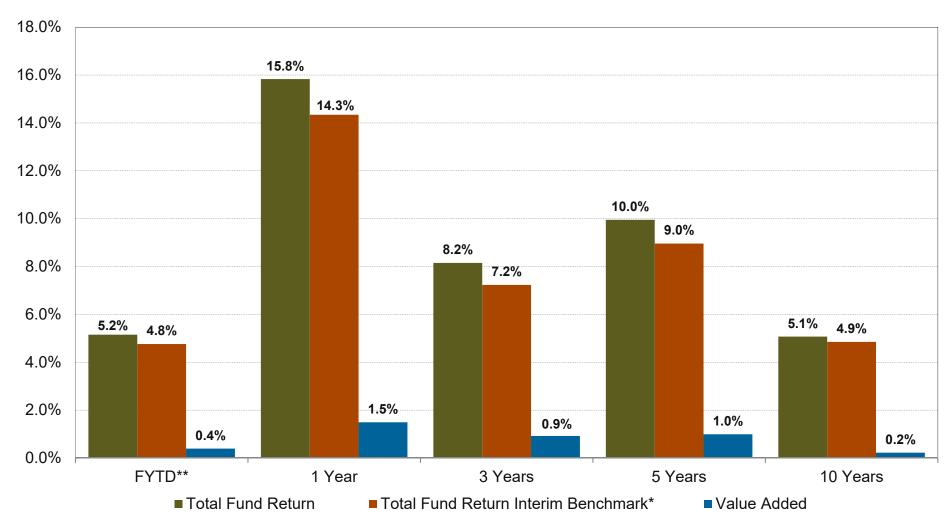
Total PRIT Fund Performance (\$70.0 Billion in Assets)

Gross of Fees as of October 31, 2017



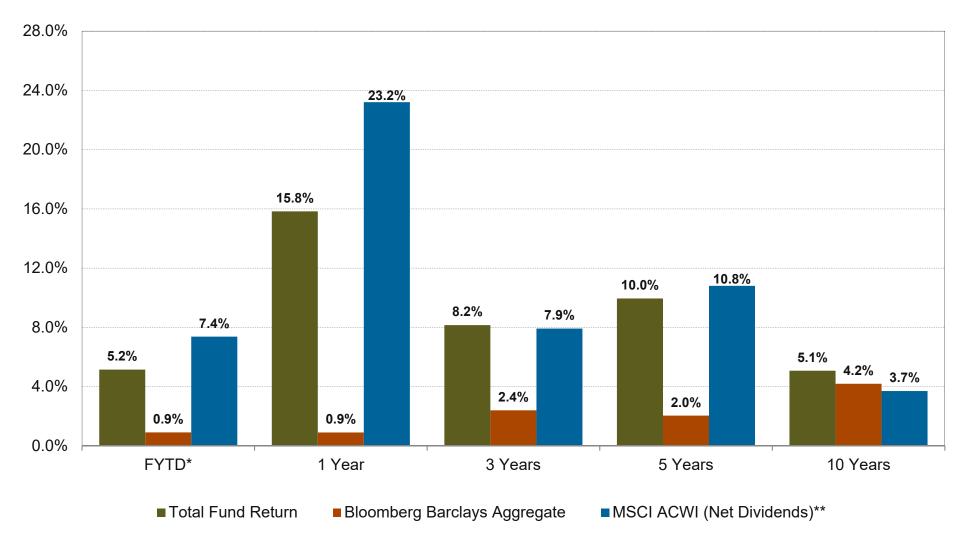
^{*}Target allocation using actual private equity and distressed debt returns.

^{**}Fiscal Year ends June 30th. Data as of October 31, 2017.



Total PRIT Fund Performance

Gross of Fees compared to Bonds and Stocks as of October 31, 2017



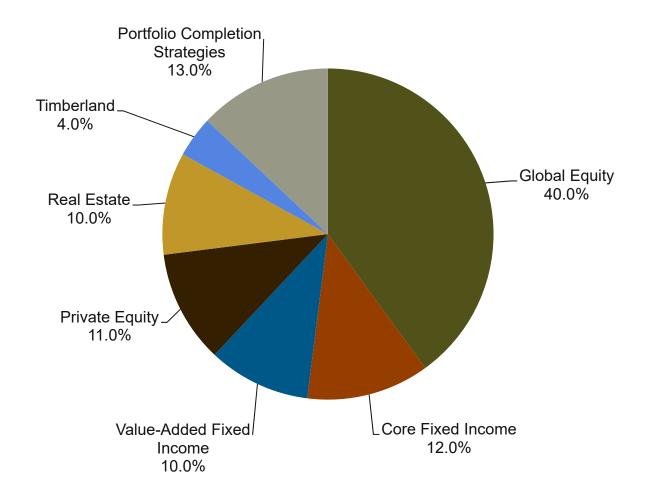
^{*}Fiscal Year ends June 30th

^{**}Source: Callan Associates



PRIT Fund Asset Allocation

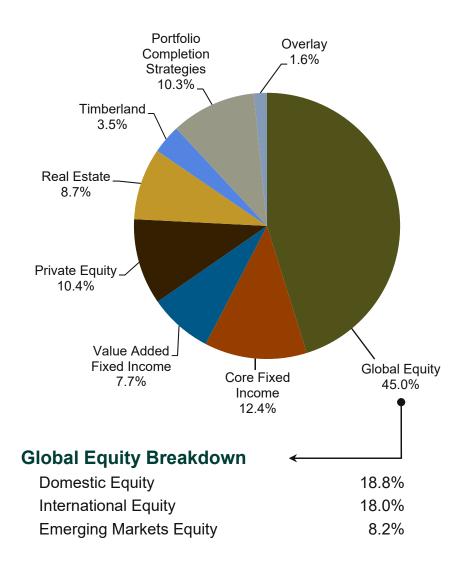
Long-Term Asset Allocation Targets



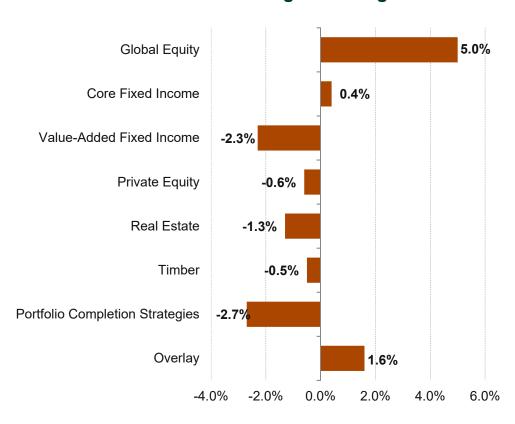


PRIT Fund Asset Allocation

Actual Allocation as of October 31, 2017



Actual Allocation vs. Long Term Target Allocation



PENSION RESERVES INVESTMENT TRUST SUMMARY OF PLAN PERFORMANCE RATES OF RETURN (GROSS OF FEES) Periods Ending October 31, 2017

	NAV \$ (000)	Target Allocation %	Actual Allocation %	Month	FY '18	Calendar YTD	1 Year	3 Year	5 Year	10 Year	Since Inception
GLOBAL EQUITY	31,543,548	40.6%	45.0%	2.17	8.12	22.11	25.33	9.02	11.62	4.44	6.29
CORE FIXED INCOME	8,673,917	12.0%	12.4%	0.24	1.06	3.98	-1.58	3.69	3.59	4.79	7.40
VALUE-ADDED FIXED INCOME	5,422,171	10.0%	7.7%	-0.06	2.16	8.78	8.93	3.73	4.72	6.49	8.37
PRIVATE EQUITY	7,250,469	11.0%	10.4%	-0.32	5.92	18.73	23.71	17.18	18.93	12.72	14.75
REAL ESTATE	6,059,186	10.0%	8.7%	0.26	1.86	6.46	7.11	9.96	11.07	6.37	6.60
TIMBERLAND	2,479,325	4.0%	3.5%	-0.21	1.41	5.61	8.76	5.82	7.43	5.83	9.02
PORTFOLIO COMPLETION STRATEGIES	7,239,227	12.4%	10.3%	0.99	3.06	6.24	7.72	3.47	5.68	2.76	4.59
OVERLAY	1,119,049	0.0%	1.6%	0.80	3.16	8.85	8.47	4.52			5.69
TOTAL CORE	70,031,156	100%	100%	1.10	5.15	14.46	15.83	8.15	9.95	5.07	9.51
INTERIM BENCHMARK (target allocation using private equity and distressed debt returns) 1				0.95	4.76	12.93	14.34	7.23	8.96	4.85	9.93
OTAL CORE BENCHMARK (target allocation with private equity and distressed debt be				1.12	4.58	12.25	13.46	7.00	8.33	4.56	9.82
ARTICIPANTS CASH	20,060			0.12	0.44	0.94	1.07	0.57	0.39	0.60	3.78
TEACHERS' AND EMPLOYEES' CASH	33,488			0.11	0.42	0.92	1.05	0.56	0.39	0.41	2.56
TOTAL FUND	70,084,704			1.09	5.13	14.41	15.78	8.13	9.92	5.05	9.56