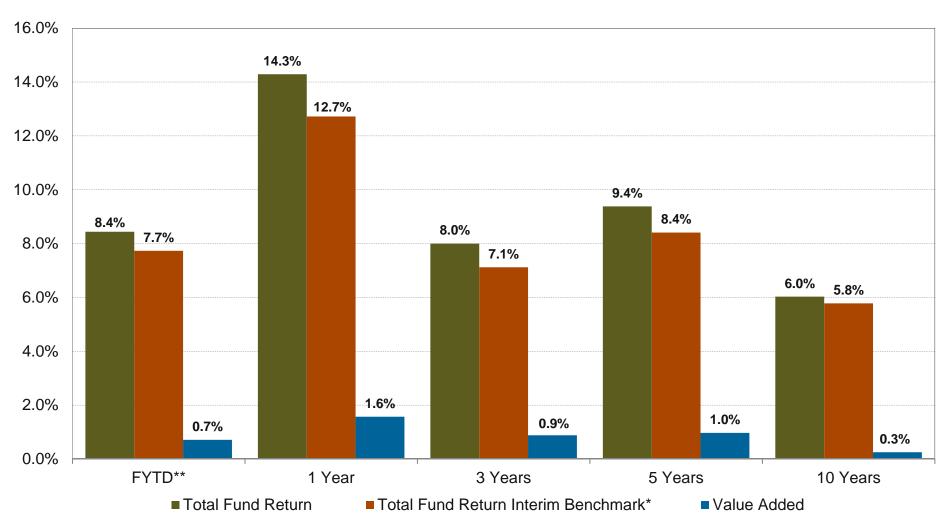
Total PRIT Fund Performance (\$71.6 Billion in Assets)

Gross of Fees as of February 28, 2018



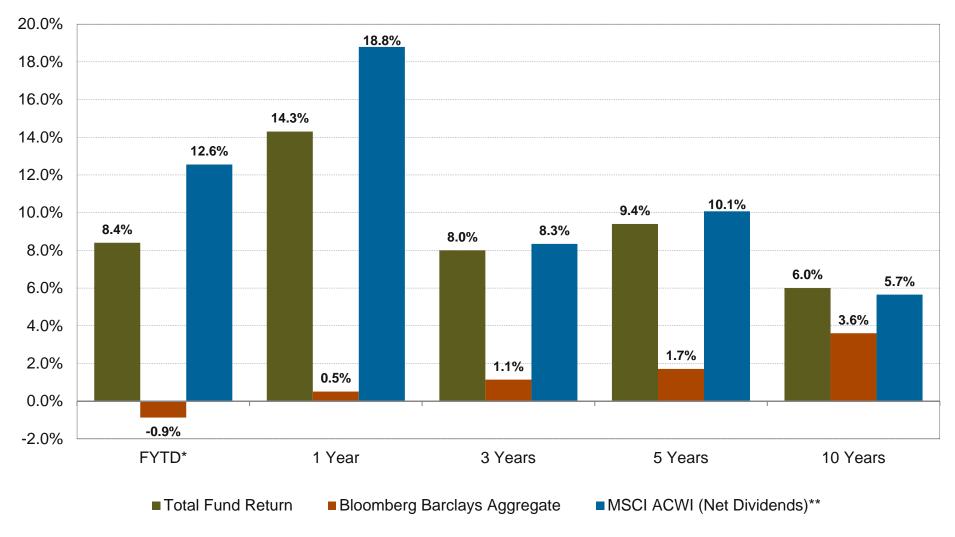
^{*}Target allocation using actual private equity and distressed debt returns.

^{**}Fiscal Year ends June 30th. Data as of February 28, 2018.



Total PRIT Fund Performance

Gross of Fees compared to Bonds and Stocks as of February 28, 2018



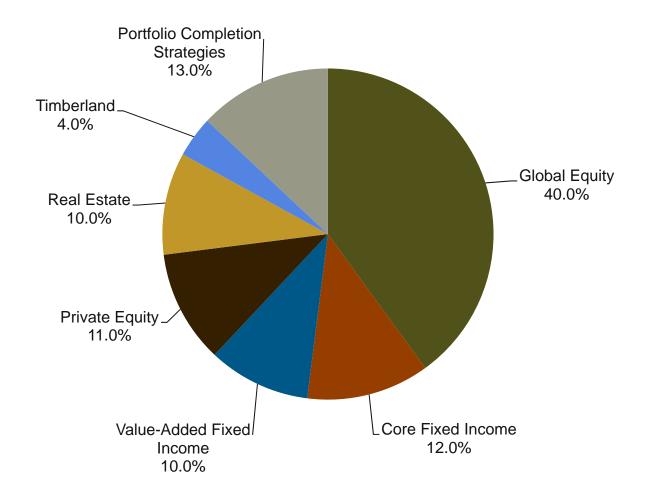
*Fiscal Year ends June 30th

**Source: Callan LLC



PRIT Fund Asset Allocation

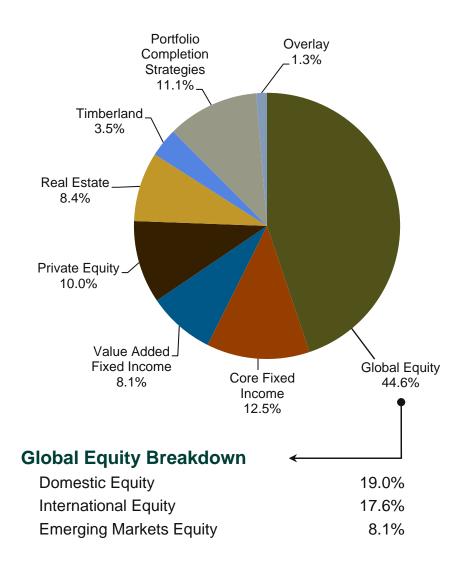
Long-Term Asset Allocation Targets



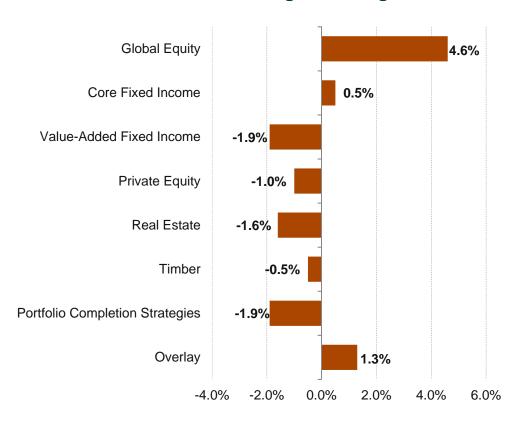


PRIT Fund Asset Allocation

Actual Allocation as of February 28, 2018



Actual Allocation vs. Long Term Target Allocation



PENSION RESERVES INVESTMENT TRUST SUMMARY OF PLAN PERFORMANCE RATES OF RETURN (GROSS OF FEES) Periods Ending February 28, 2018

31,985,300 8,986,935 5,825,007 7,157,963 5,997,109 2,530,195	40.0% 12.0% 10.0% 11.0%	44.6% 12.5% 8.1% 10.0% 8.4%	-3.98 -1.38 -0.55 -0.32	13.33 -0.44 4.29 11.08	1.39 -2.85 0.64 0.17	21.14 0.85 8.52	9.46 0.52 5.17	10.73 3.20 4.42	6.45 3.86 6.88	6.46 7.28 8.33
5,825,007 7,157,963 5,997,109	10.0% 11.0%	8.1% 10.0%	-0.55	4.29	0.64	8.52				
7,157,963 5,997,109	11.0%	10.0%					5.17	4.42	6.88	8.33
5,997,109			-0.32	11.08	0.17	24.45				
	10.0%	8.4%				24.46	18.88	19.26	12.81	14.76
2,530,195			-1.49	3.15	-1.07	6.12	8.53	10.28	6.44	6.57
	4.0%	3.5%	-0.40	3.97	-0.04	7.79	5.06	6.84	4.34	8.99
7,962,050	13.0%	11.1%	-1.44	5.36	0.16	6.29	2.84	5.10	3.15	4.65
963,198	0.0%	1.3%	-1.86	4.39	-0.26	7.47	3.62			5.53
71,636,608	100%	100%	-2.39	8.44	0.28	14.29	8.00	9.38	6.03	9.52
			-2.21	7.73	0.17	12.72	7.12	8.41	5.78	9.92
2			-2.05	7.46	0.41	11.68	6.77	7.78	5.49	9.80
11,144			0.12	0.90	0.25	1.26	0.71	0.48	0.50	3.75
26,711			0.12	0.90	0.25	1.25	0.70	0.47	0.43	2.54
71,674,464			-2.39	8.42	0.28	14.24	7.97	9.35	6.00	9.56
)	71,636,608) ² 11,144 26,711	71,636,608 100%) ² 11,144 26,711	71,636,608 100% 100%) 2 11,144 26,711	71,636,608 100% 100% -2.39 -2.21 -2.05	71,636,608 100% 100% -2.39 8.44 -2.21 7.73 -2.05 7.46 11,144 0.12 0.90 26,711 0.12 0.90	71,636,608 100% 100% -2.39 8.44 0.28 -2.21 7.73 0.17 -2.05 7.46 0.41 11,144 0.12 0.90 0.25 26,711 0.12 0.90 0.25	71,636,608 100% 100% -2.39 8.44 0.28 14.29 -2.21 7.73 0.17 12.72 -2.05 7.46 0.41 11.68 11,144 0.12 0.90 0.25 1.26 26,711 0.12 0.90 0.25 1.25	71,636,608 100% 100% -2.39 8.44 0.28 14.29 8.00 -2.21 7.73 0.17 12.72 7.12 -2.05 7.46 0.41 11.68 6.77 11,144 0.12 0.90 0.25 1.26 0.71 26,711 0.12 0.90 0.25 1.25 0.70	71,636,608 100% 100% -2.39 8.44 0.28 14.29 8.00 9.38 -2.21 7.73 0.17 12.72 7.12 8.41 -2.05 7.46 0.41 11.68 6.77 7.78 11,144 0.12 0.90 0.25 1.26 0.71 0.48 26,711 0.12 0.90 0.25 1.25 0.70 0.47	71,636,608 100% 100% -2.39 8.44 0.28 14.29 8.00 9.38 6.03 -2.21 7.73 0.17 12.72 7.12 8.41 5.78 -2.05 7.46 0.41 11.68 6.77 7.78 5.49 11,144 0.12 0.90 0.25 1.26 0.71 0.48 0.50 26,711 0.12 0.90 0.25 1.25 0.70 0.47 0.43