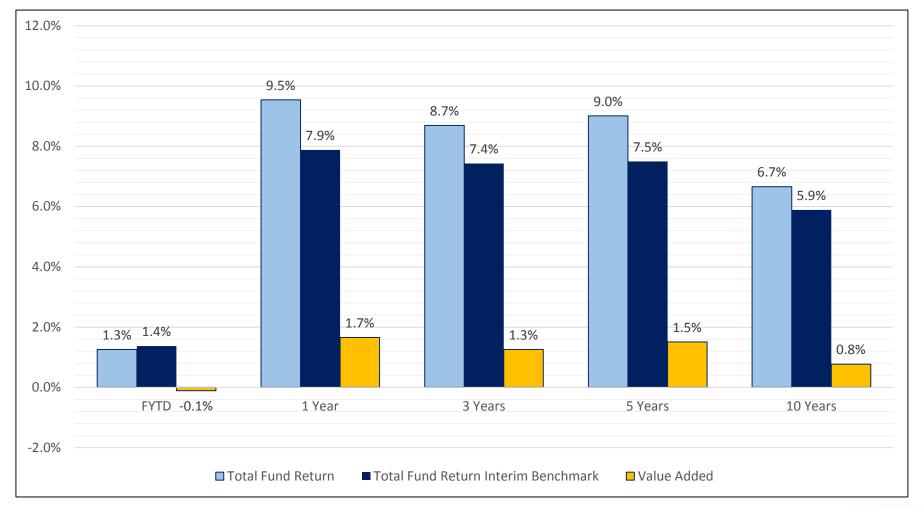
Total PRIT Fund Performance (\$72.9 Billion in Assets)

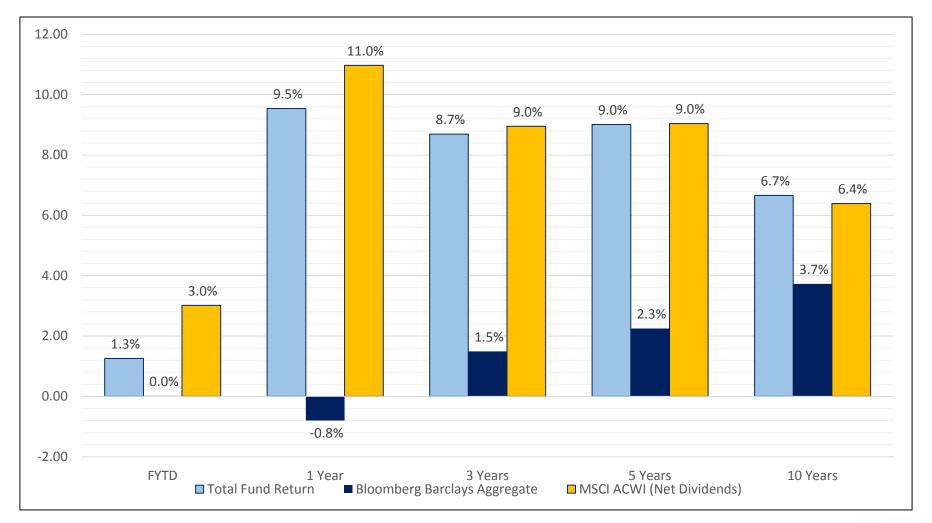
Gross of Fees as of July 31, 2018





Total PRIT Fund Performance

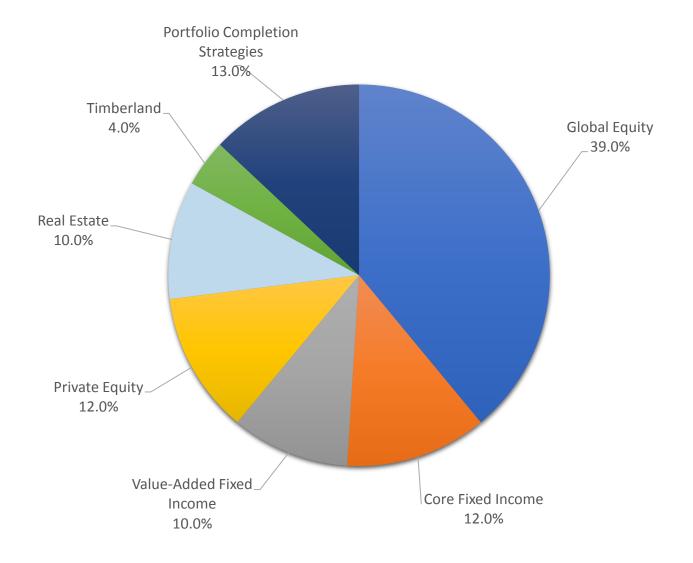
Gross of Fees compared to Bonds and Stocks as of July 31, 2018





PRIT Fund Asset Allocation

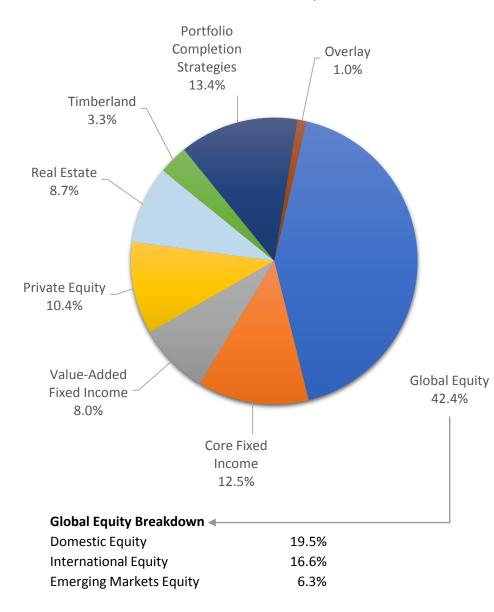
Long-Term Asset Allocation Targets





PRIT Fund Asset Allocation

Actual Allocation as of July 31, 2018



Actual Allocation vs. Long Term Target Allocation Global Equity 3.4% Core Fixed Income 0.5% Value-Added Fixed Income -2.0% Private Equity -1.6% Real Estate -1.3% -0.7% **Timberland** Portfolio Completion 0.4% **Strategies** Overlay 1.0% -4.0% -2.0% 0.0% 2.0% 4.0% 6.0%



PENSION RESERVES INVESTMENT TRUST SUMMARY OF PLAN PERFORMANCE RATES OF RETURN (GROSS OF FEES) Periods Ending July 31, 2018

	NAV \$ (000)	Target Allocation %	Actual Allocation %	Month	FY '19	Calendar YTD	1 Year	3 Year	5 Year	10 Year	Since Inception
GLOBAL EQUITY	30,810,453	39.8%	42.4%	2.50	2.50	2.63	11.25	9.92	9.58	7.19	6.37
CORE FIXED INCOME	9,112,359	12.0%	12.5%	-0.45	-0.45	-1.50	0.86	2.49	4.09	4.23	7.23
VALUE-ADDED FIXED INCOME	5,816,116	10.0%	8.0%	1.10	1.10	1.29	4.11	5.56	4.49	6.89	8.16
PRIVATE EQUITY	7,574,770	11.3%	10.4%	-0.19	-0.19	9.67	21.11	18.45	19.33	13.65	14.88
REAL ESTATE	6,361,619	10.0%	8.7%	0.46	0.46	5.41	9.15	9.25	10.69	6.90	6.69
TIMBERLAND	2,409,281	4.0%	3.3%	0.07	0.07	3.86	7.63	5.69	7.56	4.65	9.01
PORTFOLIO COMPLETION STRATEGIES	9,744,928	13.0%	13.4%	1.04	1.04	2.72	7.45	3.44	4.80	3.60	4.69
OVERLAY	703,414	0.0%	1.0%	1.09	1.09	-0.40	2.81	4.08			5.01
TOTAL CORE	72,736,431	100%	100%	1.26	1.26	3.00	9.54	8.69	9.01	6.66	9.48
INTERIM BENCHMARK (target allocation using private equity and distressed debt returns) I				1.21	1.21	2.68	8.77	7.77	8.12	6.25	9.87
TOTAL CORE BENCHMARK (target allocation with private equity and distressed debt benchm	ark) ²			1.37	1.37	2.42	7.88	7.43	7.50	5.89	9.74
PARTICIPANTS CASH	96,360			0.20	0.20	1.07	1.62	0.96	0.63	0.48	3.73
TEACHERS' AND EMPLOYEES' CASH	62,239			0.18	0.18	1.06	1.61	0.95	0.62	0.48	2.53
TOTAL FUND	72,895,031			1.25	1.25	2.99	9.51	8.67	8.98	6.64	9.53
TOTAL FUND	72,895,031			1,25	1,25	2.99	9.51	8.67	8.98	6.64	9.5.